

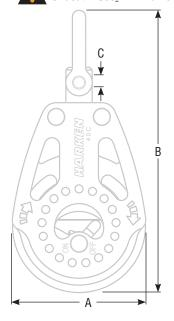
# ONLINE INSTRUCTIONS

# 40 mm, 57 mm, 75 mm Carbo® Ratchets

USA – Tel: (+01) 262-691-3320 • Web: www.harken.com • Email: harken@harken.com Italy – Tel: (+39) 031.3523511 • Web: www.harken.it • Email: techservice@harken.it



Strictly follow all instructions to avoid an accident, damage to your vessel, personal injury or death. See\_www.harken.com for additional safety information.



IMPORTANT: See Inspection and Maintenance at end of manual.

### Features

Glass-filled nylon sideplates: load-carrying curved bearing

Machined hardkote-anodized aluminum sheaves: strength and corrosion resistance.

Fast trim: Free-running ball bearings.

**Hand-hold and release loaded line:** Faceted aluminum sheave grips line securely. Ratchets provide mechanical advantage.

Multi-faceted Power3 sheaves: very aggressive holding power.

Ratchet on/off switch: 40 mm-2608/2609/2614:

57/75 mm-all blocks.

Ratchet always on: 2610/2611.

**Cam arm locking plates:** allows cam arms to be locked in more than five positions for fair leads.

Cheek: line-shedding, small mounting footprint and drain holes.

**Common uses:** Main/jib/spinnaker sheets on dinghies and sportboats; control lines on boats of all sizes.

Do not apply a load greater than the maximum working load (MWL) of the Carbo® Ratchet blocks listed below.

Part			4		 3		 C		line Ø	Maxi working		Brea loa	
No.	Description	in	mm	in	mm	in	mm	in	mm	lb	kg	lb	kg
40 mm													
2608	Single/swivel	<b>1</b> 9/16	40	33/8	86	5/32	4	3/8	10	300	136	1000	454
2609	Single/swivel/becket	<b>1</b> 9/16	40	4	102	5/32	4	3/8	10	300	136	1000	454
2610	Single/swivel/471 Carbo-Cam*	<b>1</b> 9/16	40	33/8	86	5/32	4	1/4	6	150	68	300	136
2611	Single/swivel/471 Carbo-Cam/becket*	<b>1</b> 9/ <sub>16</sub>	40	4	102	5/32	4	1/4	6	300	136	600	272
2612	Triple/swivel/471 Carbo-Cam**	<b>1</b> 9/ <sub>16</sub>	40	311/16	94	3/16	5	1/4	6	750	340	1500	680
2613	Triple/swivel/471 Carbo-Cam/becket	<b>1</b> 9/ <sub>16</sub>	40	45/16	110	3/16	5	1/4	6	900	408	1800	816
2614	Cheek	19/16	40	23/4	70	_	_	3/8	10	300	136	1000	454
2619	Triple/471 Carbo-Cam/29 mm/becket	<b>1</b> 9/16	40	43/4	121	3/16	5	1/4	6	900	408	1800	816
57 mm													
2135	Single/swivel	21/4	57	41/16	103	3/16	5	3/8	10	500	227	2000	907
2166	Single/swivel/Power3/1.5x grip/titanium	21/4	57	41/16	103	3/16	5	3/8	10	500	227	2000	907
2169	Single/swivel/Power3/2x grip/silver	21/4	57	41/16	103	3/16	5	3/8	10	500	227	2000	907
2136	Single/swivel/becket	21/4	57	415/16	125	3/16	5	3/8	10	500	227	2000	907
2137	Cheek	21/4	57	31/4	83	_	_	3/8	10	500	227	2000	907
2138	Single/swivel/150 Cam-Matic*	21/4	57	41/16	103	3/16	5	3/8	10	300	136	750	340
2139	Single/swivel/150 Cam-Matic/becket*	21/4	57	415/16	125	3/16	5	3/8	10	600	272	1500	680
2140	Triple/swivel/150 Cam-Matic*+	21/4	57	41/16	103	3/8	10	1/4	6	1500	680	3750	1700
2141	Triple/swivel/150 Cam-Matic/becket	21/4	57	415/16	125	3/8	10	1/4	6	1800	816	4500	2041
2673	57 mm fiddle/ratchet	21/4	57	45/8	118	3/8	10	3/16	5	793	360	2380	1080
2674	57 mm/fiddle/ratchet/becket	21/4	57	55/8	143	3/8	10	3/16	5	793	360	2380	1080
2675	57 mm/fiddle/ratchet/150 Cam-Matic	21/4	57	45/8	118	3/8	10	3/16	5	793	360	2380	1080
2676	57 mm/fiddle/ratchet/150 Cam/becket	21/4	57	55/8	143	3/8	10	3/16	5	793	360	2380	1080
75 mm													
2174	Single/swivel/Power3/1.5x grip/titanium	215/16	75	53/8	137	1/4	6	7/16	12	750	341	3000	1361
2176	Single/swivel/Power3/2x grip/silver	215/16	75	53/8	137	1/4	6	7/16	12	750	341	3000	1361
2670	Single/swivel	215/16	75	53/8	137	1/4	6	7/16	12	750	341	3000	1361
2671	Single/swivel/becket	215/16	75	61/2	165	1/4	6	7/16	12	750	341	3000	1361
2672	Cheek	215/16	75	41/16	103	_	_	7/16	12	750	341	3000	1361
2694	75 mm/fiddle/ratchet	215/16	75	63/16	157	1/2	12	1/4	6	1212	550	3637	1650
2695	75 mm/fiddle/ratchet/becket	215/16	75	77/16	189	1/2	12	1/4	6	1212	550	3637	1650
2696	75 mm/fiddle/ratchet/150 Cam-Matic*++	215/16	75	63/16	157	1/2	12	1/4	6	900	408	3350	1020
2697	75 mm/fiddle/ratchet/150 Cam/becket	215/16	75	77/16	189	1/2	12	1/4	6	1212	550	3637	1650
*Maxim	um working loads and breaking loads for	hlooko	hacad	00.00	m etro	nathe							

<sup>\*</sup>Maximum working loads and breaking loads for blocks based on cam strengths.

<sup>\*\*</sup>Can be used as becket block - add 281 eyestrap.

<sup>\*</sup>Can be used as becket block – add 137 eyestrap and (2) HFS929 panhead screws (M5X45).

<sup>++</sup> Can be used as becket – add 137 eyestrap.

# **Using Ratchet Blocks**

Ratchet blocks allow hand holding loaded sheets. The eight-sided faceted sheave grips loaded sheets yet allows a line to be eased instantly with control. They allow the crew to hand hold main, jib, and spinnaker sheets with only a faction of the effort that a regular block requires.



Holding power varies according to sheave size and type.

**57 mm Ratchamatic blocks** with eight-sided faceted sheaves can provide up to 10:1 holding power.

**57 mm Power3 Ratchamatic blocks** with added facets offer increased holding power. See chart below.

**75 mm Ratchamatic blocks** with eight-sided faceted sheaves can provide up to 15:1 holding power.

Holding power ratios are determined using a 180° wrap angle and can very according to line type, and line condition.

# Power3 Ratchet Blocks - Holding Power

Power3 57 mm ratchet blocks offer three options of faceted holding power to best take advantage of the day's wind and wave conditions.

57/ 75 mm block no.	Sheave color	Holding power 57 / 75 *	Sheave image and facet count**
2135 - 57 mm 2670 - 75 mm	Black	10:1 15:1	8 facets
		Example: Block holds 45 kg (1	100 lb) load with 4.5 kg (10 lb) of effort
2166 - 57 mm 2174 - 75 mm	Titanium (tan)	15:1 22:1	60 facets
		Example: Block holds 67.5 kg	(150 lb) load with 4.5 kg (10 lb) of effort
2169 - 57 mm 2176 - 75 mm	Silver	20:1 30:1	45 facets
		Example: Block holds 90 kg (2	200 lb) load with 4.5 kg (10 lb) of effort.

<sup>\*</sup>Holding power ratios are determined using a 180° wrap angle and can very according to line type, and line condition. Depending on line composition and cover texture, the more aggressive sheave facets can increase line wear.

# Switch Operation

## **Switches**

An on/off switch allows the ratchet to be turned off in light air to trim and ease lines more easily.

The 2608, 2609 and 2614 have on/off switches; other 40 mm ratchet blocks are always in ratchet mode. All 57 and 75 mm ratchet blocks have on/off switches.



# **Ratchet Direction**

Arrow on side of block shows direction that sheave will spin when ratchet is switched on. Refer to arrow when reeving block or mounting cheek block.



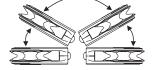
<sup>\*\*</sup>The 2170 block sheave has fewer facets than the 2167 and gains more holding power by having more prominent ridges.

# 2614 / 2137 / 2672 Cheek Block

Position block so ratchet turns in desired direction. Flip block to change direction. Use chart below or use block as a template. Mark holes using centerpunch. Check marks with block before drilling. Remove block and drill holes using drill size from chart below. Bevel top of deck holes using a small knife to allow sealant to mass. Place gasket under block. Through-bolt block using recommended stainless steel fasteners, washers and locknuts.

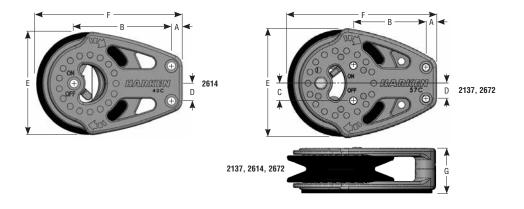
# Ratchet cheek blocks include metric panhead screws, washers and nuts. See chart below:

Block		Drill size		Block thic	kness (G)	Supplied mm size	
Part No.	Size	mm	in	mm	in	fastener and length	
2614	40 mm	3.25	1/8	22	7/8	M3 x 40 mm	
2137	57 mm	4.25	11/64	25	1	M4 x 60 mm	
2672	75 mm	5.25	13/64	31	11/4	M5 x 60 mm	



<sup>\*</sup>Fastener length: Add deck thickness and overhang for nut and washer.

Block	Part		A		3		C		D	E		ı	
Size	No.	in	mm	in	mm	in	mm	in	mm	in	mm	in	mm
40 mm	2614	5/64	4	11/2	38	_		9/32	6.9	<b>1</b> 9/16	40	21/4	57
57 mm	2137	7/32	6	11/2	38	3/8	9.4	21/64	8.3	21/4	57	31/16	78
75mm	2672	9/32	7	2	51	1/2	12.7	31/64	12.4	215/16	75	41/16	103



# 3-Way Cam-Lock - 2135 / 2136 / 2138 / 2139 / 2170 / 2171, 2673, 2674, 2675, 2676, 2694, 2695, 2696, 2697





- 1. Cam lever up. Block locks in front or side position.
- 2. Cam lever down. Block turns freely.



2

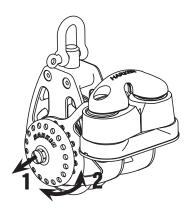
# 3-Way U-Lock - 2140 / 2141 / 2612 / 2613 / 2619

The 3-Way U-Lock on doubles and triples allows a change of headpost direction from front to side or allows the block to swivel. To change headpost direction, remove shackle, turn post, install shackle. Remove U-Lock to allow block to swivel.



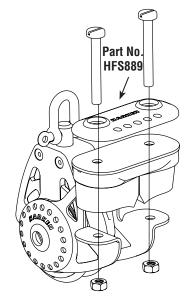
# Adjust Cam Angle (Single/40 mm)

- Loosen cam arm locking plate screw and pull outward to disengage.
- 2. Rotate cam arm to desired position.
- 3. Press locking plate in and tighten screw. *Do not overtighten screws or sheave will bind.*



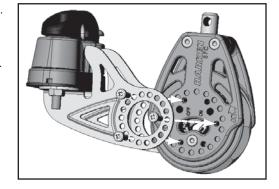
# Reverse Cam Cleat (Single Only)

- 1. Remove screws from cam.
- 2. Assemble as shown. Note: use plastic plate on cam bottom.
- 3. Tighten screws. *Do not overtighten screws or cams will bind.*



# Adjusting Cam Angle 57 mm (Single/Triple/Fiddle), 75 mm (Fiddle)

- 1. Remove three cam arm screws on each side.
- 2. Carefully note position of **three** screw holes in block (see diagram).
- 2. Rotate cam arm to desired position and line up cam arm holes with screw holes on block.
- Insert screws into screw holes and tighten.
   Do not overtighten screws or sheave will bind.



# Inspect Block and Shackle Before You Sail




WARNING! Failure to inspect and replace damaged metal parts and/or worn or frayed line can cause block or system to break suddenly causing an accident, damage to your vessel, personal injury or death. See <a href="https://www.harken.com">www.harken.com</a> for additional safety information.

Frequently inspect shackles and shackle posts for signs of corrosion, cracks, or elongation. When replacing shackles, use the correct Harken parts to maintain the proper strength. Replace line as necessary, taking into consideration the maximum size recommendation.

# Maintenance

Flush block and attachments frequently with detergent and fresh water. Clean bearings by flushing areas shown while rotating sheave.

If block has cam cleat, flush balls in cam cleats while rotating pawls.





General Maintenance- Harken equipment is designed for minimal maintenance. However, some upkeep is required to give the best service and comply with the Harken limited warranty. Keep your equipment clean and free-running by frequently flushing with fresh water. Periodically clean with mild detergent and water solution. Spin sheaves to distribute soap solution evenly. Flush with fresh water.

**Important:** Exposure to some teak cleaners and other caustic solutions can result in discoloration of part and is not covered under the Harken warranty.

# Warranty

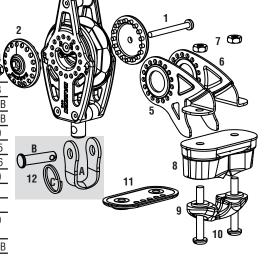
For additional safety, maintenance, and warranty information see <u>www.harken.com</u> or the Harken catalog.

# Parts — 40 mm Carbo Ratchets



2608/2609 40 mm Single Ratchet							
No.	o. Description Qty Part No						
1 Shackle A	Assembly Micro <sup>5</sup> /32"		246				
A Shac	kle strap	1	HSB104				
B Shac	kle clevis pin <sup>5</sup> /32 X .488	1	HSB105				
C Split	ring	1	HSB24				

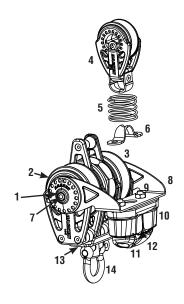
		460
		<u> </u>
Screw M3X30 Slotted panhead	1	HFS888
Washer cam arm left	1	H-26265B
Washer cam arm right	1	H-27031B
Nut M3	1	HFS939
Cam arm left	1	H-46865
Cam arm right	1	H-46866
Nut M4	2	HFS890
Cam cleat micro Carbo	1	471
Micro flairlead black	1	424B
Cam screws M4X30 slotted panhead	2	HFS889
Cam plate for reversing cam	1	H-27034B
Shackle assembly micro 5/32"		246
A Shackle strap	1	HSB104
B Shackle clevis pin <sup>5</sup> /32 X .488	1	HSB105
C Split ring	1	HSB24
	Washer cam arm left Washer cam arm right Nut M3 Cam arm left Cam arm right Nut M4 Cam cleat micro Carbo Micro flairlead black Cam screws M4X30 slotted panhead Cam plate for reversing cam Shackle assembly micro 5/32" A Shackle strap B Shackle clevis pin 5/32 X .488	71 Carbo Cam  Screw M3X30 Slotted panhead 1  Washer cam arm left 1  Washer cam arm right 1  Nut M3 1  Cam arm left 1  Cam arm right 1  Nut M4 2  Cam cleat micro Carbo 1  Micro flairlead black 1  Cam screws M4X30 slotted 2  panhead 2  Cam plate for reversing cam 1  Shackle assembly micro 5/32"  A Shackle strap 1  B Shackle clevis pin 5/32 X .488 1



# - 40 mm Carbo Ratchets

	261	2/2613 40 mm Triple Ratchet w	/Carb	o Cam
	1	Nut M3	1	HFS939
	2	Washer left	1	H-26265B
	3	Washer right	1	H-27031B
\	4	Cam arm fastener M4X70 custom	1	HFS895
<b>≫</b>	5	Cam arm	1	H-27052C
}	6	Cam nut M4	2	HFS890
	7	Cam cleat, micro carbo	1	471
	8	Micro flairlead black	1	424B
	9	Cam screw M4 X 30 slotted panhead	2	HFS889
	10	U-Lock	1	H-27808A
	11	Shackle 5 mm hybrid shallow bow	1	HCP1568

2	2619 40 mm Triple Ratchet/29 mm/Carbo Cam						
1	Nut M3	1	HFS939				
2	Washer left	1	H-26265B				
3	Washer right	1	H-27031B				
4	29 mm 90 degree fixed block	1	352				
5	Spring	1	097				
6	Eyestrap, micro	1	281				
7	Cam arm fastener M4X70 custom	1	HFS895				
8	Cam arm	1	H-27052C				
9	Cam nut M4	2	HFS890				
10	Cam cleat, micro Carbo	1	471				
11	Micro flairlead black	1	424B				
12	Cam Screw M4 X 30 slotted panhead	2	HFS889				
13	U-Lock	1	H-27808A				
14	Shackle 5 mm hybrid shallow bow	1	HCP1568				





2	2614 40 mm Cheek Block							
1	M35X40 mm slotted panhead screw	3	HFS1014					
2	Gasket	1	H-34924A					
3	M3 flatwasher	3	HFS1008					
4	M3 full nut	3	HFS939					